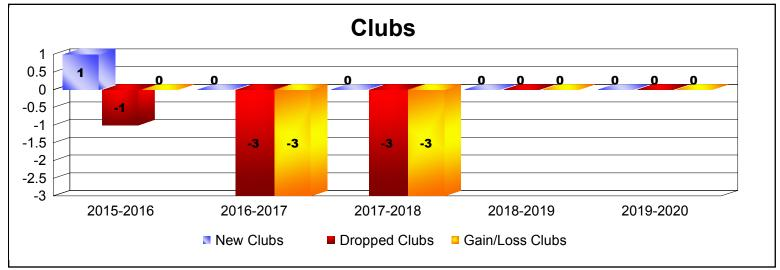
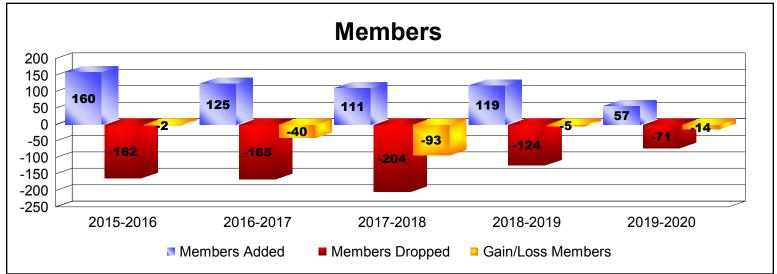
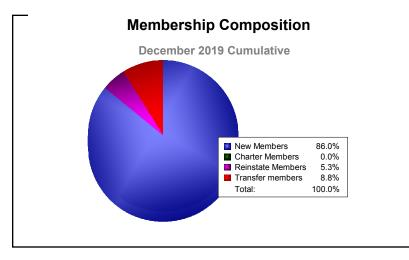
District 36 O

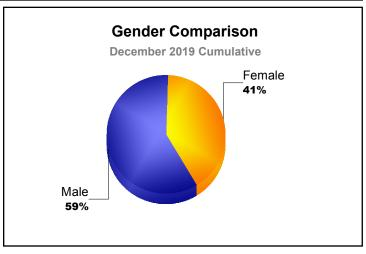
As of December 2019 Cumulative

Year	New Clubs	Dropped Clubs	Gain/ Loss Clubs	New Members	Charter Members	Reinstate Members	Transfer Members	Total Member Added	Total Members Dropped	Gain/ Loss Members
2015-2016	1	-1	0	113	27	9	11	160	-162	-2
2016-2017	0	-3	-3	113	1	7	4	125	-165	-40
2017-2018	0	-3	-3	97	0	2	12	111	-204	-93
2018-2019	0	0	0	100	1	14	4	119	-124	-5
2019-2020	0	0	0	49	0	3	5	57	-71	-14
Average	0	-1	-1	94	6	7	7	114	-145	-31









MBR0065 Page 1 of 1 1/6/2020 4:31:53AM